# SUPPLEMENTARY REGULATIONS



RALLY HUNGARY RALLYHUNGARY.COM

12-14 APRIL 2024













page



#### **TABLE OF CONTENTS**

1.	INTRODUCTION	3
2.	ORGANISATION	3
3.	PROGRAMME	5
4.	ENTRIES	7
5.	INSURANCE	. 10
6.	ADVERTISING AND IDENTIFICATION	11
7.	TYRES	11
8.	FUEL, REFUELLING	. 12
9.	RECONNAISSANCE	. 12
10.	ADMINISTRATIVE CHECKS	14
11.	SCRUTINEERING, MARKING AND SEALING	. 15
12.	OTHER PROCEDURES	. 17
13.	IDENTIFICATION OF OFFICIALS	. 19
14.	CLASSIFICATION AND PRIZES	. 19
15.	FINAL CHECKS AND PROTESTS	.20
Арр	endix 1 - Itinerary	21
Арр	endix 2 – Recconaissance	22
Арр	endix 3 - CROs – names, photographs and duties schedule	25
Арр	endix 4 - Competition numbers and advertising	26
Арр	endix 5 – Extracts from FIA ISC Appendix L relating to overalls, helmets and any other safety requirements	
App	endix 6 – SAS FITTING KIT MANUAL – RALLY CAR	
	endix 7 – FIA E-LEARNING PLATFORM	





#### **1. INTRODUCTION**

#### 1.1 General

This rally will be run in compliance with the International Sporting Code and its appendices, the 2024 FIA Regional Rally Sporting Regulations (further only FIA-RRSR), including appendices, the ASN Technical Regulations (only when related to national cars) the WADA/NADA Codes, and the FIA Anti-Doping Regulations, as amended from time to time. The National Road Traffic Regulations shall apply. Unless provided otherwise by these Supplementary Regulations, the provisions of the above Rules and Regulations shall apply.

Any modifications, amendments and/or changes to these Supplementary Regulations will be announced only by numbered and dated Bulletins (issued by the organiser or the Stewards). The various documents will be written in English and Hungarian. In case of any discrepancy the English text will be binding.

The event is accompanied by a Hungarian Championship, with the ERC field starting at the front.

Additional information is published in the Rally Guide.

The FIA Regional Rally Championships Sporting Regulations can be found at: <u>https://www.fia.com/regulation/category/117</u>

#### 1.2 Surface

98.25 % gravel 1.75 % asphalt

#### 1.3 Overall SS distance and the total distance of the itinerary

The total distance of the SS: 197,40 km (13 SS) The total distance of the rally: 773,18 km

#### 2. ORGANISATION

#### 2.1 Eligibility

**2.1.1** FIA classification FIA European Rally Championship for Drivers and Co-Drivers FIA European Rally Championship for Teams FIA European Rally Championship for Tyre Suppliers FIA ERC3 Championship for Drivers and Co-Drivers FIA ERC4 Championship for Drivers and Co-Drivers FIA Junior ERC Championship for Drivers

#### **2.1.2** Other titles for which the rally counts:

M-Sport Fiesta Rally3 Trohpy

Hungarian Rally Championship

#### 2.2 VISA numbers

FIA visa No.: 01ERC/090224 ASN Visa No.: K-0043/2024.02.09.

#### 2.3 Organizer's name, address and contact details

Name: Postal Address: Permanent Office: E-mail: Web:

#### 2.4 Organisation Committee:

Chairman: Members: Localfixer Kft. 1054 Budapest, Akadémia utca. 14. 2310 Szigetszentmiklós, Gyári út 64. rallyhungary@trpevents.hu www.rallyhungary.com

Kornél **Őry** Zoltán **Szujó** Dániel **Árvai** Róbert **Lakatos** Péter **Babati dr.** 





viktor <b>Adorjan</b> Kata <b>Ádám</b>	
Uwe <b>Schmidt</b> Tanja <b>Geilhausen</b> István <b>Moni</b>	DEU DEU HUN
Miikka <b>Anttila</b> Emanuele <b>Saglia</b> Mohand <b>Abdelmoula</b> Benjamin <b>Schmidt</b>	FIN ITA FRA DEU
Dániel <b>Árvai</b> Róbert <b>Lakatos</b> Miklós <b>Lovay</b> Éva <b>Kovács</b> Levente <b>Kovács</b> Krisztián <b>Berke</b> László <b>Polgár</b> Andrea <b>Zólyomi</b> Éva <b>Galambosi</b> Károly <b>Horváth</b> József <b>Hauser</b> Lajos <b>Boros</b> Gábor <b>Feind</b> Ádám <b>Radványi MD</b> Anita <b>Tóth</b> Gabi <b>Tóth</b> Julianna <b>Nyirfás</b>	
	Uwe Schmidt Tanja Geilhausen István Moni Miikka Anttila Emanuele Saglia Mohand Abdelmoula Benjamin Schmidt Dániel Árvai Róbert Lakatos Miklós Lovay Éva Kovács Levente Kovács Krisztián Berke László Polgár Andrea Zólyomi Éva Galambosi Károly Horváth József Hauser Lajos Boros Gábor Feind Ádám Radványi MD Anita Tóth Gabi Tóth

#### 2.8 HQ location and contact details

Rally Office opening hours during the event:

Wednesday

Thursday

Saturday

Sunday

Friday

Place:

GPS: E-mail: Veszprém Aréna H-8200 Veszprém, Kádártai út 5. N47° 06.336' E17° 56.044' rallyhungary@trpevents.hu

Miklós **Lovay** Kriszitán **Berke** Viktor **Adorián** 

> 17:00-22:00 08:00-20:00 08:00-21:00 08:00-21:00 08:00-21:00

Szabolcs Magyari-Beck



Digital Notice Board:

As provided for in FIA ISC Art. 11.9.4 the Official Notice Board will be the Digital Official Notice Board (DNB) published on the event website: <u>www.rallyhungary.com</u>

10 April 2024

11 April 2024

12 April 2024

13 April 2024

14 April 2024

There will be no physical official notice board. Additionally, rally documents will also be available in the **Sportity app** (downloadable for iOS devices on Appstore and for Android devices on Google Play): Password is **RH2024** 

All competitors will receive push notifications to Sportity app about the publication of any documents on the digital notice board.





#### PARC FERMÉ GPS:

#### 2.9 Location and opening times of ParcFermé

Veszprém, Ady Endre u. 5. 12-14<sup>th</sup> April 2024

#### 2.10 Location and opening times of the Press Centre

Place:
--------

GPS:

Veszprém Aréna H-8200 Veszprém, Kádártai út 5. N47° 57.353' E21° 41.686'

Date and opening times:

Thursday	11 April 2024	08:00-20:00
Friday	12 April 2024	08:00-21:00
Saturday	13 April 2024	08:00-21:00
Sunday	14 April 2024	08:00-20:00

#### 2.11 Location of the appointed hospitals

Main hospital:	Csolnoky Ferenc Kórház Veszprém, Kórház u. 1., 8200
Back-up hospital:	Fejér Vármegyei Szent György Kórház Székesfehérvár, Seregélyesi út 3, 8000

## **3. PROGRAMME**

#### 3.1 Schedule before rally week (All time CET)

Tuesday, 13 February 2024				
24:00 Publishing of the Supplementary regulations, entries open web: www.rallyhungary		web: www.rallyhungary.com		
Tuesday, 20	February 2024			
24:00	Publishing the Rally Guide	web: www.rallyhungary.com		
Wednesday,	27 March 2024			
24:00	Closing date for entries			
24:00	Closing date for additional space and other requests for the service area	web: www.rallyhungary.com		
24:00	Closing date for helicopter registration	web: www.rallyhungary.com		
24:00	Issuing of electronic version of the road book, maps	web: www.rallyhungary.com		
Wednesday, 03 April 2024				
24:00	Publication of the List of entries approved by the FIA	web: www.rallyhungary.com		

#### **3.2 Schedule during the rally week**

Wednesday, 10 April 2024		
18:00 - 22:00	Administrative checks (sign-in)	Rally Office
18:00 - 22:00	Distribution of the roadbook Collection of individual event access codes for reconnaissance tracking app	Rally Office







16:00	Opening of the service Park (Veszprém)	See Art. 12.5 SR	
20:00 Closing date for shakedown registration		Rally Office	
Thursday, 11 /	April 2024	·	
07:00 - 23:00	Reconnaissance - Day 1	Details - Appendix 2	
08:00	Opening of the service area (Veszprém)	See Art. 12.5 SR	
08:00- 22:00	Opening of Press Centre and media accreditation	Veszprém, Veszprém Aréna	
08:00- 12:00	Administrative checks (sign-in)	Rally Office	
13:00- 20:00	Scrutineering of the cars, marking and sealing Installation of GPS units into rally cars	Veszprém, TBA	
20:00	Team managers meeting	Rally Office	
Friday, 12 Apr	·il 2024		
07:00 - 12:00	Reconnaissance - Day 2	Details - Appendix 2	
09:00 - 11:00	Re-scrutineering	Service Area, next to Refuel zone	
11:30	Publication of the Amended entry list	DNB	
11:30	Publication of the Starting list for the qualifying stage	DNB	
11:00- 13:00	Free practice (FIA and ERC1 Priority drivers entered with Rally2 group cars)	Királyszentistván	
14:16	Qualifying stage (FIA and ERC1 Priority drivers entered with Rally2 group cars)	Királyszentistván	
15:20 - 16:20	Shakedown	Királyszentistván	
16:00	Publication of Provisional Classification QS	DNB	
16:30	Publication of Final Classification QS	DNB	
16:30	Publication of Starting lists for LEG 1 Section 1	DNB	
17:00	Publication of Starting lists for LEG 1 Section 2	DNB	
16:30	Pre-rally press conference	DNB	
17:47	Start of Leg 1 (Section 1 ) TC 0A	Veszprém, Service Area OUT	
18:35	Finish of Leg 1 (Section 1) – TC 1 A	Veszprém, Parc Fermé IN	
Saturday, 13	April 2024	·	
08:30	Start of Leg 1 (Section 2) – TC 1B	Veszprém, Parc Fermé OUT	
19:28	Finish of Leg 1 (Section 3) – TC 7C	Veszprém, Parc Fermé IN	
20:00	Publication of Starting list for Leg 2	DNB	
Sunday, 14 Ap	oril 2024		
08:25	Start of Leg 2 (Section 4) – TC 7D	Veszprém, Parc Fermé OUT	
17:50	Finish of the rally – TC 13A	Veszprém, Finish podium	
18:20	Prize-giving ceremony	Veszprém, Finish podium	
18:30	Final Scrutineering	See Art. 12.8 SR	
20:30	Posting of the Provisional classification	DNB	



-



#### 4.ENTRIES 4.1 Closing date for entries Closing date for entries: 27<sup>th</sup> March 2024 at 24:00

#### 4.2 Entry procedure

Anyone wishing to take part in V. RALLY HUNGARY 2024 must register on the FIA's online platform before the entries closing date.

Priority drivers must complete the electronic form available at the WEBSITE: <u>https://registrations.fia.com/rally</u>

Non-priority drivers must complete the electronic form available at the WEBSITE: <u>https://registrations.fia.com/erchun</u>

Please note that the FIA registration platform requires a user ID and a password to access the entry system. The FIA will need time to register you in the system and open your user account. Please do not wait until the last moment to make your entry in order not to miss the entry closing date. A duly completed electronic entry form must be sent before the closing date for entries.

#### Entries are only accepted if accompanied by the total amount of entry fee.

The administrative check will be organized remotely after the closing date of entries. All Entrants will get an e-mail with unique details, please pay attention for the incoming emails!

#### 4.3 Number of accepted entrants and classes

The number of entrants is limited by 80 cars in ERC **4.3.2** For participation of rally cars, Article 12 of the 2024 FIA Regional Rally Championships regulations will be followed.





# Permitted groups and classes:

LASSES		GROUPES / GROUPS
	Groupe Rally2 Group Rally2	<ul> <li>Voitures du Groupe Rally2 conformes à l'Annexe J 2024, Art. 261</li> <li>Group Rally2 cars conforming to the 2024 Appendix J, Art. 261</li> </ul>
	Groupe Rally2 Kit (VR4K) Group Rally2 Kit (VR4K)	<ul> <li>Voitures équipées du Kit R4 conformes à l'Art. 260E de l'Annexe J 2024</li> <li>Cars fitted with R4 Kit conforming to the 2024 Appendix J, Art. 260E</li> </ul>
RC2	Groupe <b>NR4</b> de plus de 2000 cm <sup>3</sup> Group <b>NR4</b> over 2000cc	<ul> <li>Voitures du Groupe N conformes à l'Art. 254 de l'Annexe J 2019</li> <li>Group N cars conforming to the 2019 Appendix J, Art. 254</li> </ul>
	S2000-Rallye : atmosphérique 2.0 S2000-Rally: 2.0 Atmospheric	<ul> <li>Voitures Super 2000 (Annexe J, Art. 254A de l'Annexe J 2013)</li> <li>Super 2000 cars (conforming to the 2013 Appendix J, Art. 254A)</li> </ul>
	Groupe <b>R4</b> (VR4) (non valable en Europe) Group <b>R4</b> (VR4) (not eligible in Europe)	<ul> <li>Voitures du Groupe R4 conformes à l'Art. 260 de l'Annexe J 2018</li> <li>Group R4 cars conforming to the 2018 Appendix J, Art. 260</li> </ul>
RGT	Voitures <b>RGT</b> <b>RGT</b> cars	<ul> <li>Voitures du Groupe RGT conformes à l'Art. 256 de l'Annexe J 2019</li> <li>Voitures du Groupe RGT conformes à l'Art. 256 de l'Annexe J 2024</li> <li>Group RGT cars conforming to the 2019 Appendix J, Art. 256</li> <li>Group RGT cars conforming to the 2024 Appendix J, Art. 256</li> </ul>
	Rally3 (atmo entre 1390 et 2000 cm3 et turbo entre 927 et 1620 cm3)	<ul> <li>Voitures du Groupe Rally3 homologuées à partir du 01/01/2021 et conforme à l'Art. 260 de l'Annexe J 2024</li> </ul>
RC3	Rally3 (atmo over 1390cc and up to 2000 cc and turbo over 927cc and up to 1620cc)	<ul> <li>Group Rally3 cars homologated from 01/01/2021 and conforming to the 2024 Appendix J, Art. 260</li> </ul>
	Rally4 (atmo entre 1390 cm <sup>3</sup> et 2000 cm <sup>3</sup> et turbo entre 927 cm <sup>3</sup> et 1333 cm <sup>3</sup> ) Rally4 (atmo over 1390cc and up to 2000cc and turbo over 927cc and up to 1333cc)	<ul> <li>Voitures du Groupe Rally4 homologuées à partir du 01/01/2019 et conforme à l'Art. 260 de l'Annexe J 2024</li> <li>Voitures du Groupe R2 homologuées avant le 31/12/2018 et conformes à l'Art. 260 de l'Annexe J 2018</li> <li>Group Rally4 cars homologated from 01/01/2019 and conforming to the 2024 Appendix J, Art. 260</li> <li>Group R2 cars homologated before 31/12/2018 and conforming to the 2014 Appendix J, Art. 260</li> </ul>
RC4	R3 (atmo entre 1600 cm <sup>3</sup> et 2000 cm <sup>3</sup> et turbo entre 1067 cm <sup>3</sup> et 1333 cm <sup>3</sup> ) R3 (atmo / over 1600cc and up to 2000cc and turbo over 1067cc and up to 1333cc)	<ul> <li>Voitures du Groupe R homologuées avant le 31/12/2019 et conformes à l'Art 260 de l'Annexe J 2019</li> <li>Group R cars homologated before 31/12/2019 and conforming to the 2019 Appendix J, Art. 260</li> </ul>
	R3 (turbo jusqu'à 1620 cm³ / nominal) R3 (turbo / up to 1620cc / nominal)	<ul> <li>Voitures du Groupe R homologuées avant le 31/12/2019 et conformes à l'Art 260D de l'Annexe J 2019</li> <li>Group R cars homologated before 31/12/2019 and conforming to the 2019 Appendix J, Art. 260D</li> </ul>
	Groupe A jusqu'à 2000 cm3 Group A up to 2000cc	<ul> <li>Voitures du Groupe A conformes à l'Art. 255 de l'Annexe J 2019</li> <li>Group A cars conforming to the 2019 Appendix J, Art. 255</li> </ul>
	Rally5 (atmo jusqu'à 1600 cm³ et turbo jusqu'à 1333 cm³) Rally5 (atmo up to 1600cc and turbo up to 1333cc)	<ul> <li>Voitures du Groupe Rally5 homologuées à partir du 01/01/2019 et conformes à l'Art. 260 de l'Annexe J 2024</li> </ul>
		<ul> <li>Group Rally5 cars homologated from 01/01/2019 and conforming to the 2024 Appendix J, Art. 260</li> </ul>
RC5	<b>Rally5-Kit</b> (atmo ou turbo jusqu'à 1600 cm³)	<ul> <li>Voitures du Groupe Rally5-Kit homologuées à partir du 01/01/2024 et conformes à l'Art. 260B de l'Annexe J 2024</li> </ul>
RCJ	Rally5-Kit (atmo or turbo up to 1600cc)	<ul> <li>Group Rally5-Kit cars homologated from 01/01/2024 and conforming to the 2024 Appendix J, Art. 260B</li> </ul>
	Rally5 (atmo jusqu'à 1600 cm³ et turbo jusqu'à 1067 cm³)	<ul> <li>Voitures du Groupe R1 homologuées avant le 31/12/2018 et conformes à l'Art. 260 de l'Annexe J 2018</li> </ul>
	<b>Rally5</b> (atmo up to 1600cc and turbo up to 1067cc)	<ul> <li>Group R1 cars homologated before 31/12/2018 and conforming to the 2014 Appendix J, Art. 260</li> </ul>





#### 4.4 Entry fees including insurance (see art. 5.2.):

Entry fees (As per national law 27% VAT must be added to all amount below)

		ERC Priority			
ERC Regis	tered entrant	ERC1	ERC3	ERC 4	Junior ERC
Legal	With the optional adversiting	4000€	3400€	2800€	1200 €
entrant	Without the optional advertising	6000€	5400€	4800€	2400€
Private	With the optional adversiting	3500 €	2900€	2300€	1200 €
entrant	Without the optional advertising	5500€	4900€	4300€	2400€

		Class		
ERC non-registered entrant		RC2/RGT	RC4	RC4/RC5
Legal	With the optional adversiting	4000 €	3400€	2800€
entrant	Without the optional advertising	6000€	5400 €	4800€
Private	With the optional adversiting	3500€	2900€	2300 €
entrant	Without the optional advertising	5500€	4900 €	4300 €

**Private entrant:** A member of the crew, holding a personal entrant license, who enters his / her own car and competes under his / her own name.

**Legal entrant:** A Company, a Team or a Sporting Association holding a legal entrant's license who enters one or more cars.

#### 4.5 Payment details

Entry fee has to be paid by bank transfer.

Account holder: Localfixer Kft. Bank name: Otp Bank Nyrt. Bank address: 1052 Budapest, Deak Ferenc utca 7-9. IBAN: HU56 1176 3055 6118 7885 0000 0000 SWIFT: OTPVHUHB

#### PLEASE WRITE INTO THE BANK TRANSFER'S SUBJECT THE COMPETITOR'S NAME

#### ANY BANK CHARGES INCURRED MUST BE PAID BY THE ENTRANTS IN ADDITON TO THE ENTRY FEES!

If a team wants to receive an invoice prior to making the payment for the entry fee, the team must send all invoice details to **rallyhungary@trpevents.hu**, including valid VAT nr. if the company has one.

#### 4.6 Other fees:

Entry for Reconnaissance	300 EUR
Additional auxiliary plate	200 EUR

#### 4.7 Acceptance of Entry form

An entry application will be accepted only if accompanied by the total entry fees or by a receipt issued by the competitor's ASN. The organizer has the right to refuse entry of a driver except for FIA and ERC registered drivers.





## 4.8 Entry packages

Categories	Legal entry	Private entry ERC Team Juni Entry (ERC4)		
Vehicle plates per c	ar			
• VIP / Quest plates	1	0	0	
<ul> <li>Service plates</li> </ul>	2	1	1	
<ul> <li>Auxiliary plates</li> </ul>	1	1	0	
Services				
• Access to ERC Service area	Yes	Yes	Yes	
Area in Service Park ERC Registered Team	$red = 150 \text{ m}^2 \text{ for 1 car +}50 \text{ m}^2 \text{ for } 100 \text{ m}^2 \text{ for 1 car +}50 \text{ m}^2 \text{ for } 90 \text{ m}^2 \text{ for 1 car +}50 \text{ m}^2 \text{ for } 100 \text{ m}^2 \text{ for } 1000 \text{ m}^2 \text{ for } 100000\text{ m}^2 \text{ for } 1000000\text{ m}^2 \text{ for } 100000000000000000000000000000000000$		90 m² for 1 car +50 m² for each add. car	
• Area in Service Park ERC NON Registered	120 m² for 1 car +50 m² for each add. car	80 m² for 1 car +50 m² for each add. car	70 m² for 1 car +50 m² for each add. car	
Printed materials p	er car			
<ul> <li>Roadbook sets</li> <li>Regulations</li> <li>Progammes</li> </ul>	2	1	1	
Non permanent ERC	Passes per car			
Crew	2	2	2	
• Team	8	6	6	

#### 4.9 Refunds

- Entry fees will be fully refunded:
- -to candidates whose entry has not been accepted
- -in the case of the rally not taking place.

The Organiser may refund up to 50% of the entry fee to those competitors who, for reason of "force majeure" (duly certified by their ASN), were unable to start the rally. The application for a refund, stating the reason for not starting, must reach the Organiser in writing to rallyhungary@trpevents.hu before the start of the Administrative Checks. Bank account details must be included.

#### **5.INSURANCE**

#### 5.1 Insurance Coverage for the Organizer

#### 5.1.10rganizer`s liability insurance

The Organiser has concluded an insurance contract with Nexus Kft. The insurance is covering damage caused to a third party during the event up to 1.250.000 €. The insurance period is from **10/04/2024**.

#### 5.2 Damage caused to third party

A part of the insurance contract concluded with Nexus Kft. is coverage for damages caused to a third party. However, damages caused by drivers among themselves are not covered by this contract.

#### 5.2.1 Car third party liability insurance

All crews at Administrative Check have to hand in a valid motor third party liability insurance policy International Green Card for their car. Without this card, the crew won't be permitted to start.

#### 5.3 Insurance Coverage for the competitors and crews

All the drivers and co-drivers are obliged to arrange their accident insurance. The proof should be





documented on request at administrative check. The insurance of foreign crews has to cover the costs of possible medical treatment in Hungary. Insurance cover must start from Free Practice / Shakedown until Parc fermé after the finish of the rally.

#### 5.4 Damage Reporting

The crews are obliged to notify the organizer about the damage caused on the track by their car by the end of the event at the latest. Violation of this duty stands for summoning the competitor and involved crew to a disciplinary committee.

#### 5.5 Insurance Coverage Exclusions

Auxiliary vehicles, cars dedicated to reconnaissance, and vehicles with special labels issued by the organizer are not covered by the provided rally insurance (except for insured organizer's cars) and those are always going on their responsibility.

## **6. ADVERTISING AND IDENTIFICATION**

#### 6.1 Compulsory advertising

- A starting numbers
- B rally plates
- C rear window panel

#### **6.2 Optional advertising proposed by organizer**

The optional advertising will be issued by a bulletin before the closing date of entries.

The organizer reserves the following places which must remain free:

- D panel 67 x 20 cm under the side door starting number
- E panel 67 x 20 cm under the side door starting number

The placement of advertisings proposed by the organizer is given in Appendix 4 of these supplementary regulations.

#### 6.3 Loss or removal of advertising

If there is ascertained at any point during the rally that an advertising sticker (or any other type of advertisement) supplied by the organizer is missing from a car then the crew shall be penalized with a fine of 400 € by the CoC for each missing advertisement or if the advertisement is modified or not placed according to the Appendix 4 SR.

#### 6.4 Competition numbers and rally plates

Competition numbers and rally plates according to Article 27 of FIA RRSR supplied by the organizer must appear on both front doors of the car during the whole rally. If it is ascertained at any time during the rally that:

a competition number or one rally plate is missing, this will be penalized by 100 € by the CoC. both competition numbers on front doors or both rally plates are missing; this will be reported to the Stewards.

#### 6.5. Driver's and Co-driver's names

The first initial(s) and surname of both driver and co-driver, followed by the national flags of the country of the ASN from which they have obtained their licenses, must appear on the rear side window on both sides of the car, adjacent to the competition number. The names must be: In white Helvetica.

In upper case for the initial(s) and the first letter of each name with the remainder in lower case. 6 cm high (upper case letters) and with a stroke width of 1.0 cm. The driver's name shall be the upper name on both sides of the car.

# 7. TYRES

**7.1** At all times during the event in Hungary, the tread depth of the tyres fitted on the car, must not be less than 1.6 mm. All tyres used during the rally must conform with RRSR Art. 13 and with Appendix V.

Tyres used for reconnaissance can only be road-homologated series production tires.

#### 7.1.1 Tyre quantity for competitors:

For all drivers entered in class **RC2**, **RC3** and **RGT**, a maximum of **16 tyres** may be used. For all drivers entered in class **RC4** and **RC5**, a maximum of **12 tyres** may be used.





For competitors eligible to take part in Qualifying, tyres will be taken from the overall quantity as per Art. V1a 15.1, except the spare wheel(s) fitted in the car. For Free Practice and Shakedown tyres will not count from the overall quantity.

Any breach of the tyre regulations will be submitted to the Stewards who may impose a penalty according to art. 12.1 and 12.2 of the FIA International Sporting Code. FIA-approved barcode is compulsory and must always be visible from outside the car.

#### 7.1.2 Eligible tyres for the ERC Junior Championships

For the ERC Junior Championships, only Hankook tyres are eligible.

The maximum quantity for Junior ERC competitors for the whole event is 12 tyres to be chosen from the list below:

•

Dimension	Pattern	Name	Usage	Maximum avaiability
175/70R15	R211	G33	Hard	12
175/70R15	R211	G73	Soft	6

## 8.FUEL, REFUELLING

#### 8.1 Fuel

Fuel must comply with Appendix J (Article 252.9).

#### 8.2 Refueling

Crews may refuel only in the designated refueling zones mentioned in the roadbook Junior ERC: Competitors in the Junior ERC Championship must use fuel from the filling station described below. Service crews are allowed to fill this fuel in their canisters and refuel Junior ERC cars in rally refuel areas.

#### **OMV Filling Station**

H-8200, Veszprém, Külső-Kádártai Str 2 GPS: N47° 06.293' E17° 55.869'

Map from the service: **<u>t.ly/LCYq8</u>** 

#### In Hungary only RON 100 and RON 95 petrols are available.

#### **Refueling Area:**

Refuel Area Veszprém: at the exit of the Service Park

REMOTE REFUEL AREA GPS:

**Remote Refuel Area**: Ajka, url: <u>https://maps.app.goo.gl/Z1gmrGbDKBA97akC8</u> Recommended route to Remote Refuel Area will be described in Rally Guide.

During refueling, transporting fuel service crews have to follow the follow the Hungarian laws.

#### 8.3 Refuel zone – Spill kit

All competitors and team members are responsible for running their refueling operation and protecting the ground against spills. Therefore, it is their responsibility to protect the ground with an environmental mat which shall be composed of an absorbent upper part, and an impermeable lower part, following art. 61.2.4 - FIA RRSR

# 9. RECONNAISSANCE

#### 9.1 Reconnaissance registration

Before the beginning of reconnaissance, each crew must inform and give the details of the car that will be used during the reconnaissance period (make, model, registration plate).





The crew will receive an identification sticker for its car to be used during the reconnaissance period as well as a timecard.

Reconnaissances schedule and passage will be monitored using the STATUS AWARNESS SYSTEM (SAS), see Art. 9.4 of these Supplementary Regulations.

Starting number must be affixed in the right upper part of the windscreen and in both rear side windows during reconnaissance at all the times. Any change of the car must be announced to the organizer in time. The reconnaissance timecard must be returned to the organizer at the end of reconnaissance at HQ.

#### 9.2 The reconnaissance schedule is given in Appendix 2 SR.

#### 9.3 Reconnaissance rules

The crews are obliged to follow all reconnaissance rules specified in the FIA-RRSR and these supplementary regulations.

**9.3.1** Reconnaissance will be organized in compliance with art. 35 of the FIA-RRSR and only series production cars conforming to art. 35.1 of FIA -RRSR must be performed.

**9.3.2** Any presence of driver or co-driver on the route of special stages during the period

of three months before the start of the rally shall be regarded as performed reconnaissance. Drivers, who for whatever reason enter the area used for the Rally Hungary during that period, must promptly inform the Clerk of the Course (M. Lovay, tel.: +36304423060), excluding drivers living in that area, or working there. These restrictions apply to all who wish to attend the rally regardless of whether they already sent the entry form or received the supplementary regulations.

**9.3.3** Reconnaissance is restricted to **2 passes** in the same special stage. **Crews are forbidden to drive in the opposite direction to that of the special stages, except for route areas specified in the reconnaissance roadbook.** 

Control will be done by GPS tracking and rally officials, who will observe and control Reconnaissance in place. The crews must stop at these controls and present their reconnaissance timecard.

**9.3.4** The progress of the reconnaissance will be monitored via GPS system, by the Hungarian police and other rally officials. The maximum speed limitations during reconnaissance follow the Hungarian traffic regulations. Maximum speed allowed during reconnaissance is 70 km/h on special stages, unless a lower speed limit is indicated by traffic signs or by written instructions in the Road Book or Bulletin. Breaking the rules and mainly exceeding the speed limits will be controlled and fined by the Hungary police according to standard procedures. Evaluation of the GPS data is within the competence of the Clerk of the Course. If there will be found that the reconnaissance vehicle is not equipped with a working tracking system, the crew will be penalized according to the Art. 9.3.5 SR.

#### 9.3.5Driving conduct

Entrants must follow Art. 34 of FIA RRSR.

Illegal reconnaissance performed out of the schedule or performing more passages than permitted will be reported to the stewards.

Speeding during reconnaissance and the rally will incur a fine applied by the clerk of the course as follows:

Per km per hour over the speed limit: €25

- Other traffic infringements during reconnaissance will incur a fine applied by the Stewards.
- The amount of the fines will be unaltered by any fine imposed by the police.
- The fine will be doubled in case of a second offense committed during reconnaissance in the same rally.

#### Penalties for infringements during the competition element of the rally:

- a) First infringement:
  - Speeding: A fine of €25 per km over the speed limit, applied by the clerk of the course,
  - Other than speeding: A penalty will be applied by the Stewards.
- b) Second infringement:
  - Speeding: A fine of €50 per km over the speed limit, applied by the clerk of the course,





- Other than speeding: A penalty will be applied by the Stewards.
- c) Third infringement: A 5-minute time penalty applied by the clerk of the course.
- d) Fourth infringement: Disqualification applied only by the Stewards.

#### 9.4 Tracking system for reconnaissance

All reconnaissance cars must be equipped for reconnaissance with a smartphone-based application RS Lite developed by the FIA official supplier STATUS AWARNESS SYSTEM (SAS). The free App can be downloaded from Google Play or AppStore. SAS will distribute individual event access codes during the Reconnaissance materials distribution in Rally HQ (SAS Office). Competitors are responsible for having a IOS or Android device capable of using the App with GPS tracking and a battery lasting the entirety of reconnaissance time. Considerations should be made to make sure the smartphone or tablet can be charged and there are no 3rd party applications that disable GPS tracking.

# Reconnaissace tracking system service has a cost per entered crew of 20 Euro, to be paid at Rally office when getting the recconnaissance code.

The progress of the Reconnaissance will be monitored via GPS system, by rally officials. Evaluation of the GPS data is within the competence of Clerk of the Course. Reconnaissance cars not equipped with a working RS Lite App will be reported to the Stewards.

# **10. ADMINISTRATIVE CHECKS**

#### Administrative checks

Place:

Rally Office, Veszprém Aréna

Date / Time : According to Art. 3.

Crews are obliged to make administrative checks before their time for scrutineering.

#### The administrative check will be organized remotely after the closing date of entries. All Entrants will get an e-mail with unique details, please pay attention for the incoming emails!

#### Documents to be checked online:

- Entry confirmation filled technical card (sent by mail after entry deadline)
- Entry form must be signed during administrative checks by the competitor and drivers;
- Payment receipt of the total entry fee (to ensure that payment is duly receipted before the close of entries)
- Valid competitor's license;
- Valid driver's and co-driver's competition licenses;
- Valid driver's and co-driver's driving licenses;
- ASN authorization (mandatory for all foreign competitors);
- Driver's Declaration and undertakings forms, signed by the driver and the co-driver
- Valid car insurance policy, car registration documents (green card);
- Authorization of the car owner in case he is not one of the drivers;
- Photocopy of the page of the homologation form for the entered car indicating number, group, and cylinder capacity;
- Valid on active leisure risks personal accident insurance for all non-EU drivers;
- Certificate of completion for the FIA eLearning Course on FIA Safety Tracking Device (Driver & Codriver) see Art 11.8.3

# If any document is missing, or not approved, the secretariat calls for replacement. If there is no way to send it by e-mail, the entrant has to present the correct document in the administrative check time window.

Crews must present their driving licenses during Roadbook issuing.





# 11. SCRUTINEERING, MARKING AND SEALING

11.1 Scrutineering	
Place:	TBA
GPS:	TBA
Date / Time:	According to Art. 3.

The schedule for scrutineering will be published in a bulletin on the Digital Notice Board of the rally. Any delay or early arrival at scrutineering will be penalized by 40 € for every 5 minutes. If the delay exceeds 30 min the crew will be reported to the Stewards.

The team must bring also a filled technical card confirmed from the administrative check.

During reconnaissance registration, a caution fee of  $\pounds$  **100** will be collected from all competitors (in cash) over the Tracking System/GPS, refundable at the end of the rally, after the equipment's good receipt. The fee for the cable unit is  $\pounds$  40, which is not refundable.

Competitors who take part in the official test have to take the "test GPS" unit back at the latest until the Administrative check.

#### Marking and sealing: together with scrutineering

The actual list of cars to be marked and sealed will be sent with the entry confirmation. Marking and sealing out of given time is penalized by 40 €.

#### According to the FIA 2024 ERC Sporting Regulations:

- All FIA and ERC priority drivers must seal their transmissions and spares.
- All cars must have an engine block marked.
- All cars equipped with a turbocharger and their spares must be marked.
- For drivers entered with a Rally2 car complying with 2024 Appendix J, Art. 261, it will be possible to use the old part after applying a joker (except reliability and safety jokers).

#### 11.2 Mud flaps

Mandatory - According to Appendix J Article 252.7.7

#### 11.3 Windows

Following Appendix J Art. 253.11, the use of silvered or tinted films is authorized, on the rear side windows, on the rear window, and the sunroof. Silvered or tinted films fitted on rear side windows must have an opening equivalent to the surface of a circle of 70 mm in diameter.

#### 11.4 Safety equipment of crews

Every competitor is obliged to put forward full clothes, which will be used including helmets and FHR system, and filled safety equipment documents. The agreement will be checked with chap. III Appendix L ISC and with technical regulations.

Drivers and co-drivers who wear full-face helmets must be able to pass the following test to ensure that appropriate access to the airway of an injured driver is possible:

- the driver is to be seated in his car, with helmet and FIA-approved head restraint in place and attached and safety harness buckled.
- with the help of two rescuers, the chief medical officer of the competition (or, if present, the FIA medical delegate), must be able to remove the helmet with the driver's head maintained permanently in a neutral position.

If this is impossible, the driver will be required to wear an open-face helmet, according to Appendix 5.

#### **11.5** Outside noise level of cars

All cars must be equipped with a stable exhaust silencer. The outside noise level measured by the stationary method may not exceed 102 dB(A) for all cars. (A/slow) The noise level will be measured at 3500 revs/min. in petrol engine cars and at 2500 rpm. in diesel engine cars.

The noise level will be measured during scrutineering and eventually at any point during the rally. Any exceeding of noise limit during scrutineering results in start refusal, any exceeding of noise limit





in the course of the rally will be reported to the Stewards who may apply sanctions according to the art. 12.1 and 12.2 of the FIA International Sporting Code.

#### 11.5.1 Catalytic converters

All vehicles must be obligatorily equipped with a homologated catalytic converter.

For missing, incomplete, or ineffective catalytic converters identified during scrutineering, the crew shall be refused a start. A car with a missing or incomplete catalytic converter during rally shall be reported to the Stewards, who may impose penalty following art. 12.1 and 12.2 of the FIA International Sporting Code.

#### 11.5.2 Car lighting

In Hungary, it is obligatory to use a headlamp in liaison road sections between special stages. It is possible to use car lighting only through the original fitted and auxiliary headlamps with EHK ("E") homologation. Headlamps without homologation cannot be used during connection road sections. Complying with this provision will be checked by judges of fact. Any infringement will be reported to the Stewards who may impose sanctions complying art. 12.1 and 12.2 of the FIA International Sporting Code.

#### 11.6 Obligatory monitoring device (GPS)

According to Appendix 6.

#### 11.7 On-board cameras

The competitor of any car which carries an on-board camera must have the prior agreement of the ERC Promoter. Authorized cameras will be identified by an adhesive decal and must be mounted in the car at the time of Scrutineering.

- Competitors wishing to use an on-board camera must apply via the **ERC Accreditation Portal** at least one week before the start of reconnaissance.
- Those registering for an OBC for the first time in the 2024 ERC Season should first use this link: <u>https://bit.ly/OBC2024Registration</u>.

#### Documentation can be downloaded from the championship Sportity account - FIAERCcomp.

#### 11.8 Installion of Rally Safety Tracking System

- **11.8.1** All cars must be fitted with the SAS Safety Tracking System. Any competitor with a competition car without properly mounted and fully operational the SAS Safety Tracking System will not be authorized to start: Free Practice, Qualifying Stage, Shakedown and the Rally.
- **11.8.2** Competitors will receive SAS Safety Tracking System in Rally HQ (SAS Office) during registration for Reconnaissance. Systems may be collected either by the crew or a representative. **No deposit will be collected** for the rally safety tracking equipment, but all the damage caused will be invoiced afterwards.
- **11.8.3** Competitors must have installed the SAS Safety Tracking System in their rally cars before the car is brought to Scrutineering. The system will be checked during Scrutineering. For installation and operating instructions see Appendix 6.

All drivers and co-drivers entered in this event must complete the new FIA eLearning course on the usage of the SAS tracker / FIA Emergency Console. The assessment is available on the website: <a href="https://elearning.fia.com/learn/register">https://elearning.fia.com/learn/register</a> in English and French. It is compulsory to complete the course and present the certificate at Documentation control. For the user instruction please refer to Appendix 7.

**11.8.4** SAS Safety Tracking System devices can be removed in the Final Parc Fermé and returned to SAS Office no later than 30 minutes after the opening of the Final Parc Fermé. Should a crew retire, the equipment must be returned immediately to SAS.





# **12. OTHER PROCEDURES**

#### **12.1 Start procedure and order**

#### 12.1.1 Start of the rally

On the Digital notice board (in given times according to SR Program) there will be published starting order for:

тс	Description	Start order
TC Qs	FIA, ERC1 Priority drivers with Rally2 cars with 2	
	minutes interval	
TC 0A	Reversed starting order according to starting numbers	ERC, HRC*
	in 2 minutes intervals.	
TC 1B	According to Art 41 of RRSR	ERC, HRC*
TC 7D	According to Art 41 of RRSR	ERC, HRC*
		TC QsFIA, ERC1 Priority drivers with Rally2 cars with 2 minutes intervalTC 0AReversed starting order according to starting numbers in 2 minutes intervals.TC 1BAccording to Art 41 of RRSR

\*HRC: Hungarian Rally Championship

Time Cards will be issued at the following time controls: **Service OUT for Qualifying, OA, 1B, 4A, 7A, 7D, 10A, 12A, 13B** 

The new Time Cards will be given by the Marshals at the Time Controls listed above.

#### 12.1.2 Ceremonial start

There will be no Ceremonial Start.

#### 12.1.3 Restart after retirement

Any crew which has failed to complete SS1 SSS Királyszentistván – Road Section (Section 1 of Leg 1) may start Section 2 of Leg 1. The car must report to the overnight Parc Fermé prior to the next Section no later than 1 hour before the scheduled start of Section 2. Re-scrutineering will be 1 hour before the start of the 1st driver into Section 2 of Leg 1.

Any crew which has failed to complete Leg 1 may be assumed to re-start the rally from the start of the next Leg unless they confirm\_otherwise in writing to the clerk of the course. For a new start the condition according to the art. 54 FIA-RRSR must be followed.

The competitor must advise the organizer in writing of the reason for retirement (e.g. accident, technical problems, etc.) and the intention to have the car re-scrutineered **at the latest one hour before the publication to the start list of Leg 2.** The car must report to the overnight Parc Fermé before the next Leg no later than 1 hour before the scheduled start of Leg 2. The new time for scrutineering will be 1 hour before the start of the 1<sup>st</sup> driver on Leg 2. Penalties for retired Crews in Leg 1 will be applied as per article 54.2 of RRSR.

#### 12.1.4 Start of special stages

The start to all special stages will be given by an electronic digital countdown system, counting down by seconds and clearly visible to the crew from the start position. This start line detection device is 50 cm after the start line in the height of 50 (+/- 5) cm. The car must be placed in such a way that its foremost part is on the level of the start line.

Light signals combined with a digital countdown system will be used:

- -30 sec: the starter shows `30sec` signboard
- -15 sec: the starter shows `15sec` signboard
- -10 sec: the starter points on the starting countdown system
- -5 ... -1 sec: red light segments will be switched on (second by second)

0 sec: START, the red light turns into the green

+20 sec: green light switches off, the Art. 48.4.3 of the FIA-RRSR will be applied.

In case of electronic digital countdown system breakdown, the car will be started on the instruction given by the Start Marshal according to Art. 48.3. of RRSR

#### 12.2 Finish procedure

The competitive part of the rally ends in the Time Control at the entrance to the Podium (TC 13A). All crews of the rally will be awarded according to the art. 14.2 will be over-given on the finish ramp.





After the ceremony, crews will get a new time card and they are obliged to go straight to the Parc Fermé according the time mentioned in the time card, and following the route described in the Roabook.

#### 12.3 Permitted early check-in

Early arrival without penalty is permitted only at TC QS PF, TC 1A, TC 7C, Final Parc Fermé

#### 12.4 Special stages

#### 12.4.1 SSS-Királyszentistván, Friday, 12 April 2024

SS1 is a superspecial stage formed in loop. Competitors shall leave the stage towards the finish after the laps – according to Road Book.

After checking in the TC crews must follow the marshals' instructions. Each car will be noted with a "RIGHT" or "LEFT" sign, which means the side of their starting position. Basically, the lower starting number will start on the right, higher number on the left, but the organizer keeps the right to change it.

#### 12.4.2 Barriers

Due to safety reasons, barriers/anti-cut devices will be placed on the rally route and will be observed by judges of facts

Barriers (chicanes) will be formed with tires, straw bales, or plastic barrels. Any crew which bypasses, skips, or moves away the barriers will be reported to the Stewards.

#### 12.5 Service Park

#### 12.5.1 Location and organization of service park

Place:	Veszprém Arena parking place
GPS:	N47° 06.336' E17° 56.044'
Date:	According to Art.3.

Additional space can be ordered for a price of 15 € per 1 m². Connection to electricity included in the entry fee with 3x16 Amper.

Any further energy request need to be noted by the Organizer at

<u>rallyhungary@trpevents.hu</u>. Fees (including all costs of the consumption and building a connection point at a maximum distance of 30 m from the Crew's service location):

- 3 x 32 Amper: 100 EUR
- 3 x 63 Amper: 200 EUR

In order to preserve the cleanliness of the Service Park, the organiser has the right to check the competitors' service area by Service Park marshals. When the competitor leaves his service area after the race weekend, he and his team must clean their service area from all the garbage.

In order to ensure this, during the administrative check every driver must pay **100 EUR deposit**. The deposit will be given back in case the driver's team left their service area clean, and the marshal who check the area gives the team a receipt, which proves that the area is clean and the environment is unharmed. This receipt shall be presented at the Rally Office during the opening hours of the office in order to receive the deposit back. After the closing of the Rally Office at the end of the weekend, the deposit is not refundable. In case of a common service with 2 or more drivers on the same service area, each driver gets their own receipt.

#### **Driving in Service Park**

During the service time between the first rally car enters and the last car leaves the service park, it is strictly forbidden for all service vehicles to enter or drive inside the service park. Every infringement will be sanctioned by the Clerk of the Course with a penalty of  $100 \in$ . The service park is one-way both for rally cars as well as the service and auxiliary vehicles. Maximum speed inside the service park is limited by 30 km/h.







#### 12.5.2 Catering in the service area/park

If your team or any other company would like to have catering for their guests in the service area, it must be settled with the organizer before starting administrative checking. In other cases, organizers can forbid this catering. An exception is a food supply for crews and mechanics. Concerning waste disposal, the Organizer can levy a charge for costs. Selling food and drinks in the service area without the permission of organizers is strictly forbidden.

#### 12.5.3 Shows and exhibitions in service area/park

If any team or company would like to organize shows or exhibitions for their guests in the service area, they must ask organizers for permission before administrative check. All shows and exhibitions in the service area without the permission of organizers are strictly forbidden.

#### **12.6 Official time used during the rally**

Official time throughout the entire rally GPS given time.

#### 12.7 Entrance to the regrouping area and parc fermé

**12.7.1** SAS Safety GPS tracking staff are allowed to enter the regrouping area and parc fermé to maintain or repair the GPS tracking systems installed in the rally cars. They have to be accompanied by a scrutineer and competitor or at least one representative of the team.

**12.7.2** TV Crews, which will be published by the CoC information, are allowed to enter the regrouping area and parc fermé in order to maintain the camera systems installed in the rally cars or to exchange the data recording media. They have to be accompanied by a scrutineer and at least one representative of the team (driver, co-driver, and/or competitor).

#### 12.8 Flexi Service

For the operation of 45' flexi-servicing, crews will enter the Parc Fermé. After a minimum 10 minutes stay crews may then either enter the Service Park or leave their car in the Parc Fermé. According to Art. 59.2.2 of the FIA-RRSR, the competing car may be driven by an authorised representative of the competitor only from the Parc Fermé to the Service Park (TC 7B "Parc ferme & Technical Zone - Out / Flexi Service - In") and vice versa (from TC 7C "Flexi service - Out" to TC 7D "Parc ferme - In") respecting all the formalities of time card presentation and related penalties. The competing car may be conducted to the overnight Parc Fermé before the 45 minutes have elapsed without penalty. All cars except re-starting crews have to be in the overnight Parc Fermé no later than at 22:00.

#### 12.9 Final scrutineering

Cars subject to final checks must have one representative of the entrant as well as mechanics present at the final scrutineering.

Subjected cars will be escorted from the finish podium to the place of the final scrutineering, and after it to the Parc Ferme.

#### **13. IDENTIFICATION OF OFFICIALS**

Chief of SS- red tabardChief of RCP/ SP- yellow tabardTimekeeper- black jacket with orange inscription "Timing"Route Marshals- white tabardCRO- red jacket with inscription "CRO"Scrutineer- dark blue jacket with inscription "ATB"

#### **14. CLASSIFICATION AND PRIZES**

**14.1.1** FIA Championship classifications

- FIA European Rally Championship for Drivers and Co-Drivers
- FIA European Rally Championship for Teams
- FIA European Rally Championship for Tyre Suppliers
- FIA ERC3 Championship for Drivers and Co-Drivers
- FIA ERC4 Championship for Drivers and Co-Drivers
- FIA Junior ERC Championship for Drivers





14.1.2 Classifications will be established following the FIA Regional Rally Sporting Regulations.

#### 14.2 Prize-giving

**Place**: Finish ramp – Veszprém The prize-giving will take place on the 14<sup>th</sup> of April 2024. Following trophies will be awarded for:

FIA European Rally Championship for Drivers and Co-Drivers 1<sup>st</sup> place cups, 2<sup>nd</sup> place cups, 3<sup>rd</sup> place cups, FIA European Rally Championship for Teams: 1<sup>st</sup> place cups FIA ERC Junior Championship for Drivers and Co-Drivers 1<sup>st</sup> place cups 2<sup>nd</sup> place cups 3<sup>rd</sup> place cups FIA ERC 3 Championship for Drivers and Co-Drivers 1<sup>st</sup> place cups 2<sup>nd</sup> place cups 3<sup>rd</sup> place cups FIA ERC 4 Championship for Drivers and Co-Drivers 1<sup>st</sup> place cups 2<sup>nd</sup> place cups 3<sup>rd</sup> place cups

FIA European Rally Championship for Tyre Suppliers 1<sup>st</sup> place cup

## **15. FINAL CHECKS AND PROTESTS**

- **15.1.** Final scrutineering of selected vehicles Place: TBA Date: 14 April 2024
  - Time: According to Art. 3.

**15.2 Protest deposit**Defined:1000 €

15.3 Appeal deposit The appeal deposit amount is published on the FIA website: <u>https://www.fia.com/international-court-appeal</u> The amount of the appeal deposit is determined in Article 10.1.2 of the Rules

All protests and/or appeals must be lodged in accordance with Articles 13 and 15 of the Code and, where applicable, with the FIA Judicial and Disciplinary Rules.





# Appendix 1 - Itinerary

ualif	fying					12 04 2024 Frid
C/SS	LOCATION	SS dist. (km)	Liaison dist. (km)	Total dist. (km)	Target time (hr:min)	1st car due
	Service OUT					
RZ	Refuel Area (Veszprém)					
QS	Distance to next refuel					11:00
	Free practice opens					11:00 13:00
	Free practice close					13.00
QS	Gyártelep					14:10
QS	Gyártelep QUALIFYING STAGE	4,60			0:06	14:16
- and the state of the	Parc Fermé IN (Veszprém, Early check in	<b>(</b>	12,45	17,05	0:30	14:46
hake	edown					12 04 2024 Frid
C/88	LOCATION	SS dist.	Liaison	Total	Target time	1st car due
0,00		(km)	dist. (km)	dist. (km)	(hr:min)	
SD	Gyártelep		12,60			15:10
SD	Gyártelep SHAKEDOWN	4,60				
	(Veszprém Aréna, Service)		12,45	17,05	0:30	
EG 1	(Section 1)					12 04 2024 Frid
C/88	LOCATION	SS dist.	Liaison	Total	Target time	1st car due
6,00		(km)	dist. (km)	dist. (km)	(hr:min)	
0A	Service Area <b>OUT</b> (Tyre marking)					17:47
1	Királyszentistván		12,6	12,6	0:15	18:02
SS 1	SSS Királyszentistván	2,05			0:03	<b>18:05</b>
<b>1</b> A	Parc Fermé IN (Veszprém, Early check in pe	ermitted)	14,92	16,97	0:30	18:35
	Suprise: 06:00 / Superty 10:07		Liaison	Total		
	Sunrise: 06:00 / Sunset: 19:27	SS dist.	dist.	dist.		
			uist.	alot.		





#### Leg 1 Section 2, 3

Saturday 13 04 2024

TC/SS	LOCATION	SS dist. (km)	Liaison dist. (km)	Total dist. (km)	Target time (hr:min)	1st car due	
1B	Overnight regroup OUT		0,00	0,00		8:30	ļ
1C	Service IN		3,30	3,30	0:10	8:40	39
	Service "A" (Veszprém Aréna)	0,00	0,00	0,00			
1D	Service OUT		0,10	0,10	0:15	8:55	2
A 1	Refuel Area - VESZPRÉM ARÉNA Distance to next refuel	(15,30 km)	(69,25 km)	(84,55 km)			
	Tyre marking			1000			
2	Hegyesd	15 20	44,85	44,85	0:50	9:45	
SS 2 A 2	HEGYESD / 1 Remote Refuel Area - AJKA Distance to next refuel	15,30 (35,80 km)	(87,64 km)	(123,44 km)		9:48	2
3	Márkó		51,60	66,90	1:15	11:03	22
SS 3	KISLŐTÉR / 1	27,40				11:06	
4	Várpalota		28,18	55,58	0:55	12:01	
SS 4	VÁRPALOTA / 1	8,40				12:04	
4A	Regrouping & Technical Zone in		35,37	43,77	0:50	12:54	
39.5	Regrouping (Veszprém Aréna)		0440044400	21723	1414-514-14		
4B	Regrouping out Service in		0,05	0,05	1:00	13:54	25
	Service "B" (Veszprém Aréna)	51,10	160,15	211,25			
4C	Service OUT		0,10	0,10	0:30	14:24	94 13
A 3	Refuel Area - VESZPRÉM ARÉNA Distance to next refuel	(15,30 km)	(69,25 km)	(84,55 km)			
	Tyre marking						
5	Hegyesd		44,85	44,85	0:50	15:14	
SS 5	HEGYESD/2	15,30				15:17	3
A 4	Remote Refuel Zone - AJKA Distance to next refuel	(35,80 km)	(90,90 km)	(126,70 km)			
6	Márkó		51,60	66,90	1:15	16:32	32
SS 6	KISLŐTÉR / 2	27,40				16:35	
7	Várpalota		28,18	55,58	0:55	17:30	
SS 7	VÁRPALOTA / 2	8,40				17:33	
7A	Parc Fermé & Technical Zone in		35,37	43,77	0:50	18:23	
7B	Parc Fermé out / Flexi Service in		0,05	0,05	0:10	18:33	ZĮ.
	Flexi Service "C" (Veszprém Aréna)	51,10	160,05	211,15			
7C	Flexi Service out		0, <mark>1</mark> 0	0,10	0:45	19:18	SŤ.
7D	Parc Ferme IN		2,95	2,95	0:10	19:28	
	Early check-in permitted	All cars mus	t be returned t	o Parc Fermé no	later than:	22:30	
	Saturday totals 6 GY / 6 SS	102,20	320,40	422,60		10:48	ľ
	ΤΟΤΑ	LS OF THE RAI	LY			[	
		GY/SS	etap / liaison	össz./ total	%		
	Saturday 13 <sup>th</sup> April 2024 Sections 2,3	102,20	320,40	422,60	24,1 <mark>8%</mark>		
	Total: 6 SS	102,20	320,40	422,60	24,18%		



F



WHUMDA



#### Leg 2 Sections 3, 4, 5

#### Sunday 14 04 2024

TC/SS	LOCATION		SS dist. (km)	Liaison dist. (km)	Total dist. (km)	Target time (hr:min)	1st car due
7E	Overnight regro	oup OUT		0,00	0,00		8:25
7F	Service IN			3,30	3,30	0:10	8:35
	Service "D"	Veszprém Aréna	0,00	0,00	0,00		
7G	Service OUT			0,10	0,10	0:15	8:50
A 5	Távolság a kö	VESZPRÉM ARÉNA iv. Tankoló zónáig /	(44,09 km)	(120,83 km)	(164,92 km)		
8	Distance to ne			35,10	35,10	0:34	9:24
SS 8	ISZKA / 1		15,34	00,10	00,10	0.04	9:27
9	Tés		10,01	37,60	52,94	1:05	10:32
SS 9	TÉS/1		10,25				10:35
10	Nagylőtér		,	27,78	38,03	0:50	11:25
SS 10	NAGYLŐTÉR	/1	18,50			0.00	11:35
10A		Technical Zone IN		20,15	38,65	0:45	12:20
		Veszprém Aréna)					
10B	Regrouping out	A STATE OF A		0,10	0,10	0:32	12:52
	Service "E"	Veszprém Aréna	44,09	120,83	164,92	10.000	
10C	Service OUT	*		0,10	0,10	0:30	13:22
	Refuel Area - Távolság a kö	VESZPRÉM ARÉNA v. Tankoló zónáig /	(44,09 km)	(86,38 km)	(130,47 km)	0.30	13.22
11	Distance to ne Iszka	ext refuel		35,10	35,10	0:34	13:56
SS 11	ISZKA / 2		15,34	35,10	35,10	0.34	13:59
12	Tés		15,54	37,60	52,94	1:05	15:04
SS 12	TÉS / 2		10,25	57,00	52,54	1.05	15:07
12A	Regrouping IN		10,25	28,81	39,06	0:50	15:57
12/1		Veszprém Aréna)			00,00	0.00	10.01
12B	Regrouping OL					0:50	16:47
13	Nagylőtér			10,30	10,30	0:15	17:02
SS 13		/ 2 - POWER STAGE	18,50				17:05
13A	Service in			20,15	38,65	0:45	17:50
	Service "F"	Veszprém Aréna	44,09	116,83	160,92		
13B	Service OUT	•	and <b>A</b> rcano	0,10	0,10	0:15	18:05
13C		ium IN - Early check - in per	mitted	2,40	3,00	0:10	18:15
100	veszprenn od	and the Lany check - in per	Inition	2,40	0,00	0.10	10.10
	Prize giving /	Finish Podium					(18:20)
13D	Veszprém OUT	- Early check - in permitte	d	0,10	0,00		
13E	Parc Ferme IN			0,88	0,88		
	Early check-in	permitted					
	Sunday totals	6 GY / 6 SS	88,18	255,39	343,57		9:50
		тот	ALS OF THE R	ALLY			
			GY/SS	etap / liaison	össz./ total	%	s e
	LEG 1 - Section	n 1	2,05	27,52	29,57	6,93%	1
	LEG 1 - Section	on 2, 3	102,20	320,40	422,60	24,18%	
	LEG 2 - Section	n 3, 4, 5	88,18	255,39	343,57	25,67%	
	Total - 13 SS		192,43	603,31	795,74	24,18%	





WHUMDA



# Appendix 2 - Reconnaissance

Thursday, 11 April 2024

07:00-20:00

SS 2 / 5 Hegyesd SS 8 / 11 Iszka SS 9/ 12 Tés SS 10 / 13 Nagylőtér

13:30-20:00 SS 4 / 7 Várpalota

14:00 – 19:00 SS 3 / 6 Kislőtér QS / Shakedown Gyártelep

19:00 – 22:00 SS1 – SSS Királyszentistván

Friday, 12 April 2024

07:00- 12:00 SS 2 / 5 Hegyesd SS 3 / 6 Kislőtér

Maximum speed allowed during Reconnaissance is 70 km/h on special stages, unless a lower speed limit is indicated by traffic signs or by written instructions in the Road Book or Bulletin.





# Appendix 3 - CROs - names, photographs and duties schedule

The principal duty of the CRO is to provide information or clarifications in connection with the regulations and the running of the rally to the competitors/crews. There must be at least one at each rally who must be easily identified by the competitors or crews and shall be present according of the CRO schedule. This schedule of their duties will be posted on the Official notice board of the rally.



Competitor's relations officer for ERC:

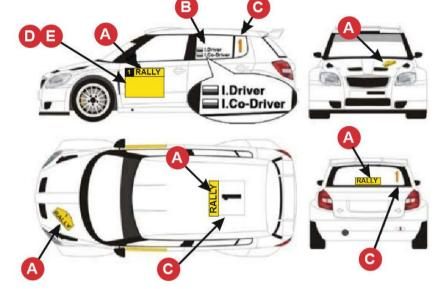
Schedule of presence of Competitors Relations Officers will be communicated by a CoC Communication before the Rally





# Appendix 4 - Competition numbers and advertising

1. The organiser reserves following places which must remain free according to this drawing:



#### 1.1 Compulsory advertising

- A Rally plates
- B Driver's and Co-driver's names
- C Competition number

# 1.2 Optional advertising proposed by organiser / TBC

The organiser reserves following places which must remain free:

D, E - panel 67 x 20 cm under the side door starting number





#### 1.3 ERC Compulsory advertising









# Appendix 5 – Extracts from FIA ISC Appendix L relating to overalls, helmets and any other safety requirements

All competitors are reminded of Appendix L of the FIA International Sporting Code, in particular its Chapter III - Drivers' Equipment.

#### Helmets (Appendix L, Chapter III, Art. 1)

All crews must wear crash helmets homologated to one of the following FIA standards:

- 8859-2015 (Technical List N°49),
- 8860-2010 (Technical List N°33), or
- 8860-2018 or 8860-2018-ABP (Technical List N°69)

#### Frontal Head Restraint (FHR, Appendix L, Chapter III, Art. 3)

All crews must use FIA approved FHR systems homologated to FIA standard 8858. Approved FHRs, anchorages and tethers are listed in Technical List N° 29. See also helmet compatibility chart in Appendix L, Chapter III, Art. 3.3.

#### Flame-resistant clothing (Appendix L, Chapter III, Art. 2)

All drivers and co-drivers must wear overalls as well as gloves (optional for co-drivers), long underwear, a balaclava, socks and shoes homologated to the FIA 8856-2000 standard (Technical List N°27) or 8856-2018 (Technical List N° 74).

Standard 8856-2018 (Technical List N° 74) **is mandatory** for FIA, ERC, ERC3 and ERC4 Priority driver (and accompanying co-driver).

Please pay special attention to the prescriptions of Art. 2 concerning embroidery and printing on flame-resistant clothing (manufacturer certificates etc.) <u>as well as concerning the correct</u> wearing of the clothing elements! See also Regional Rally Sporting Regulations, Article 53.1.

#### Biometric Devices (Appendix L, Chapter III, Art. 2.1)

Drivers may wear a device to collect biometric data during racing.

• If the biometric device is integrated into a protective garment homologated to FIA Standard 8856, the garment shall be homologated to FIA Standards 8856 and 8868-2018.

• If the biometric device is a stand-alone device, then the device must be homologated to FIA Standard 8868-2018 only. This device must be worn in addition to the garment homologated to FIA Standard 8856.

# Wearing of jewellery (Appendix L, Chapter III, Art. 5)

The wearing of any type of jewellery, such as but not limited to, neck chains, bracelets or watches is prohibited during the competition. Exceptions to this rule, providing the CMO and/or Medical Delegate do not consider that due to size or location they may delay rescue or hinder emergency care, are:

- the wearing of watch(es) by co-drivers, on the condition that the watch(es) is worn over the overall,
- the wearing of a single band-style ring providing it does not restrict the natural range of motion of the hand, and
- the wearing of body piercing(s) providing they are not worn in and/or around the oral cavity.

#### **RELATED LINKS:**

 FIA International Sporting Code and appendices: <a href="https://www.fia.com/regulation/category/123">https://www.fia.com/regulation/category/123</a>

 FIA Technical Lists:
 <a href="https://www.fia.com/regulation/category/761">https://www.fia.com/regulation/category/123</a>





# Appendix 6 – SAS FITTING KIT MANUAL – RALLY CAR

This manual is provided as a guide for the installation of the SAS Tracking System Kit, for competition vehicles only. Care should be taken when considering the location of components with regard to electrical cabling and fire suppression systems already installed in the vehicle. Please check always that the components of your kit are as requested.

## 1. Tracking Unit Kit Components & Steps

The Tracking System Kit includes:

• SAS Tracking Installation and

- Fitting Kit Instruction Sheet;
- 3-in-1 antenna with leads;
- Internal radio antenna with lead;
- 6 24v wiring loom with plug;
- Mount, to be bolted to tunnel;
- Adjustable mount connector/knuckle.

SAS tracking system fitment steps:



(Contents may differ slightly to image shown)

- 1. Mount SAS tracker;
- 2. Fit external & internal antennas, running leads to the SAS tracker;
- 3. Fit wiring loom, ensuring that a solid 9 to 28 volts is supplied;
- 4. Connect all antenna connections, make sure they are tight using an 8mm spanner;
- 5. Apply power.

#### 2. Power Supply

SAS tracking system requires a reliable power supply from 9 to 28 volts DC. We recommend a 5 amp (Max) blade type or similar quality fuse is used at the battery supply end of the SAS tracking system power lead.

Zero volts or battery negative can be picked up at any suitable earthing point providing the isolation switch does not switch the negative side of the battery.

The SAS tracking system unit has an internal battery that is kept charged via the car's power supply. It acts as a reserve supply to power the unit in the case of an accident where a car's power supply is interrupted (e.g. car battery smashed or dislodged).

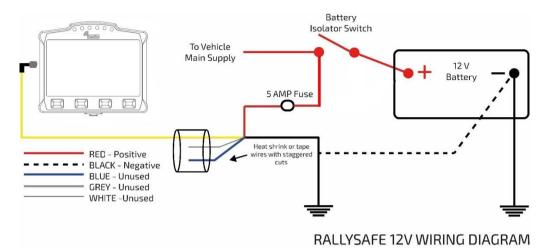
Note: The tracking device should only be powered once it is placed in its final position in the vehicle; this ensures accelerometers are calibrated correctly.





# 3. Connection Diagram

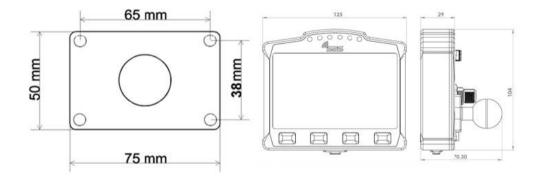
The 6-24v wiring loom, includes five wires. The white blue and grey wires must be stagger cut and heatshrinked or taped back so they cannot short to ground or to each other. Red and black are used as follows



During installation, the wiring loom should be routed away from the engine compartment, Ignition or Alternator wiring.

300 mm of Power Supply Wiring Loom is required to be available for connection to the SAS Tracker Unit at the mounted position

## 4. Connection Diagram







## 5. Tracking Unit Mounting

The preferred location and mounting for the SAS tracking system unit is a RAM style 50mm x 75mm flatbase with ball, bolted through the tunnel with four M6 Bolts.

It should be in a central, protected location on the central tunnel in front of the seats and both easily visible and accessible by both the driver and co-driver/nav.

Care should be taken when considering the location of the Mounting Point with regard to electrical cabling and fire suppression systems installed in the vehicle.

Photographs of mounting and positioning can be seen in Fig.1 and Fig.2 respectively.

Alternatively, the SAS tracking system unit can be mounted in a central protected location on the vehicle dashboard that is easily visible and accessible by both the driver and co-driver.

Mounting is a Ram style 50mm x 75mm flat base with ball, bolted with four M6 bolts through the dashboardand a compulsory 3mm backing plate measuring no less than 145mm x 120mm



Figure 1. 25mm rubber ball securely attached to the tunnel



Figure 2. The WRC tracking unit mounted onto the 25mm rubber ball mount and connected through the RallySafe connector





#### 6. Antenna Installation

All leads on both external and internal antennas must run on the inside of all roll cage bars. This is to stop cable crushing on impact.

Antenna must not be mounted within 200 mm of any high frequency antenna's or cabling

The preferred route is to go down from the antenna, underneath the closest part of the roll cage (roof cross or main hoop), follow that along to the roof hoop, then go down the inside A pillar to the unit. Please allow 200mm clearance of high frequency antenna or cabling

Any excess cable must be run so that the cable is not bent any tighter than a 100mm radius. We recommend running it across the underside of the dash and back (do not coil in tight loops).

Cables must be tied neatly along the whole installation all the way to the unit so they can't be accidently caught or dislodged.

All this will be checked at scrutineering and you may be required to fix it before your car can pass.

Note: All antenna connections need to be firmly tightened with an 8mm spanner.

#### 7. External Antenna

The antenna is mounted through a 12mm hole in a central location on the ROOF of the vehicle, rear of the main roll bar hoop, allowing the cabling to pass through the roof and follow the cage bars back to the unit location. The antenna is a fully watertight unit, which seals against the roof surface.



Antenna leads are connected as follows (There may be variations with the type and number of leads):

 The 2 WiFi leads, colour-coded Blue, is connected to the terminal labelled "WiFi" on the SAS unit (Right Hand Thread). Terminals are located of the rear of the unit and/or colour-coded Blue.
 The Satellite Communication antenna lead is connected to the centre or rear terminal labelled "IRI" (Left Hand Thread). It may also be colour-coded Yellow (this may be not marked on the 2-in-1 antenna).

3. The GPS antenna lead labelled "GPS", is connected to the terminal labelled "GPS" on the SAS unit (Right Hand Thread). Terminals may be on the side or rear of the unit and/or colour-coded Green. 4. GSM, has a small stick antenna supplied with the SAS unit, and is connected to corresponding terminal labelled "GSM" on the SAS unit (Left Hand Thread). The terminal is located on the rear of the unit and/or colour-coded Red.





#### 8. Internal Antenna

The Internal Antenna should be placed on the inside of the ROOF in a clear uncluttered area, with a 200mm radius clear of any bar work or solid metal object. The internal antenna has a magnetic base with double- sided tape for adhesion. The cable is then run to the SAS unit. Please keep cable on the inner side of the rollcage pipework so as not to be crushed in the event of an accident.

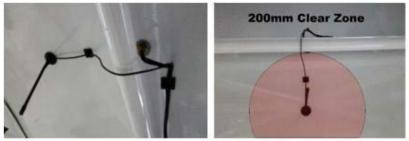


Figure 3. The internal antenna must be at least 200mm away from any roll cage components

# 9. Contact Us

#### For assistance, please contact the RallySafe Support Team by emailing: <a href="mailto:support@rallysafe.com.au">support@rallysafe.com.au</a>

#### \*\*Product Disclaimer\*\*

"This manual, the specifications, and the material contained in it, as released by Status Awareness Systems and RallySafe, is for the purpose of information only. Due to continuous ongoing development, information and specifications may change at any time without notice. SAS, and the companies that have contributed to it, shall not be liable for any use of the manual or information supplied.

The material contained in this manual is protected by copyright and other types of Intellectual Property Rights. The commercial exploitation of the material contained in this specification requires a license to such Intellectual Property Rights.

This manual may be utilised or reproduced without any modification, in any form or by any means, for informational purposes only. For any other purpose, no part of the specification may be utilised or reproduced, in any form or by any means, without permission in writing from SAS. The word RallySafe and the RallySafe logo are registered trademarks".



# Appendix 7 – FIA E-LEARNING PLATFORM

## To access the course

You can access the course from any internet-enabled device; however, we advise against using a mobile phone as details on some content may be too small to see. We therefore recommend using a tablet device as a minimum, with the best learning experience achieved on a computer. You must maintain a constant connection to the internet throughout.

## If you are an existing user of FIA e-Learning platform

Log into the FIA e-Learning platform with your username and password. You should see course catalogue "RALLY TRACKER" which contains all available modules.

If you do not see the "RALLY TRACKER" Course Catalogue, please contact <u>elearning@fia.com</u> with your request. Your profile will then be registered to the correct Course Catalogue, and you will be notified when this is done.

# If you are new to FIA e-Learning platform

- 1. Open your browser and go to <u>https://elearning.fia.com/learn/register</u>.
- 2. Fill out the self-registration form as requested. The branch code which you are required to enter is: TrackerSRG.
- 3. Check your email (including your junk mail) and confirm your self-registration.
- 4. Log in to FIA e-Learning platform using your login details.
- 5. You will land on a dedicated home page and will see the course catalogue RALLY TRACKER which contains all available modules e.g. FIA Rally Tracker: English.
- 6. Select the module of your preferred language, read the instructions, and click ENROL and then click START LEARNING NOW.

The module contains self-guided interactive learning. Once you complete this there is an assessment comprising of three simulations and 12 questions. If you do not meet the 100% pass mark after three attempts, you are mandated to review the learning content again before you are able to retake your assessment.

When you achieve 100% in your assessment - Well done. You can now click the X in the top right corner and close the course. Please download the certificate and then select Sign Out from the User Menu in the upper left corner.

